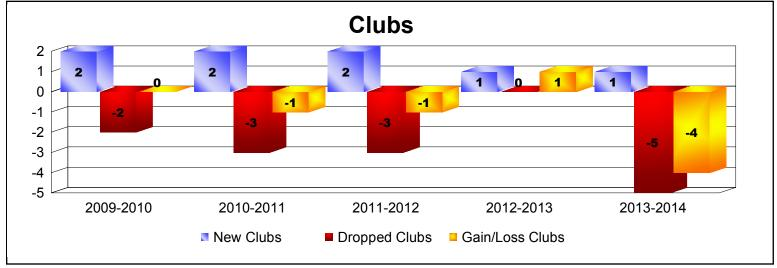
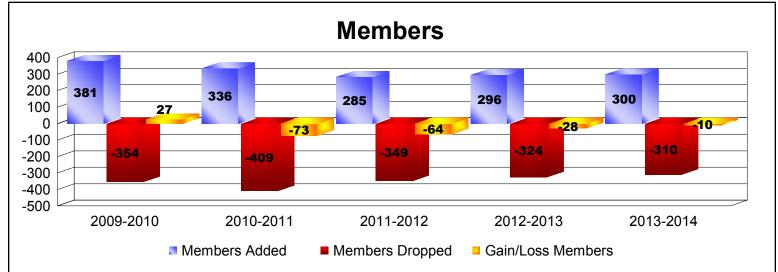
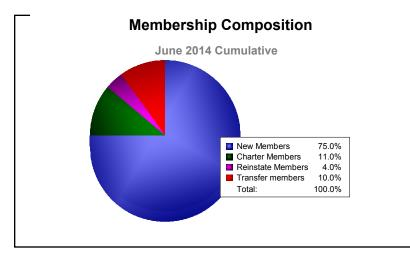
District 2 S2

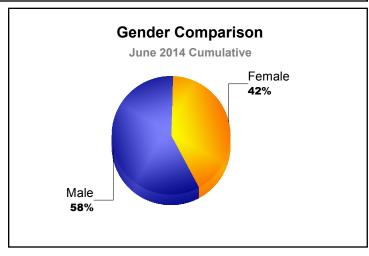
As of June 2014 Cumulative

Year	New Clubs	Dropped Clubs	Gain/ Loss Clubs	New Members	Charter Members	Reinstate Members	Transfer Members	Total Member Added	Total Members Dropped	Gain/ Loss Members
2009-2010	2	-2	0	287	62	11	21	381	-354	27
2010-2011	2	-3	-1	253	55	13	15	336	-409	-73
2011-2012	2	-3	-1	220	51	4	10	285	-349	-64
2012-2013	1	0	1	247	24	11	14	296	-324	-28
2013-2014	1	-5	-4	225	33	12	30	300	-310	-10
Average	2	-3	-1	246	45	10	18	320	-349	-30









MBR0065 Page 1 of 1 9/2/2014 12:28:15PM